## Zoom Webinar – Look and Feel

Zoom webinars will be used to deliver information to large groups. Lectures previously delivered in a live face-to-face setting may be delivered in the Zoom webinar environment. This document is intended to familiarize you with the look and feel of a Zoom webinar.

## Joining a Webinar

When you join a Zoom webinar, you'll be asked to sign in. Be sure to enter your full name and use you<u>r</u> MSU email address. This will ensure you receiving credit for events that take attendance. Then select "Join Webinar".

Finish regis	tration to join the webinar.
Your Name:	John T McDaniel
Your Email:	mcdani13@msu.edu
	Cancel Join Webinar

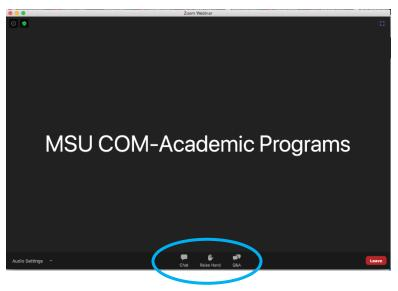
## The Attendee Screens

If the webinar is started in Practice mode, you may see this screen:

× -
O Please wait. The webinar will begin soon.
Start at 1:30 PM
Test Webinar
If you are the host, <u>sign in</u> to start this meeting
Test My Speaker

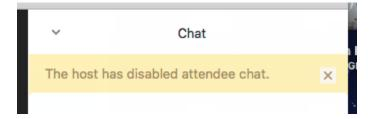
You can use this opportunity to Test My Speaker to verify audio levels.

Here's what you'll see upon joining, or when the webinar broadcast starts. Note the icons at the bottom of your window: Chat, Raise Hand, and Q&A.



Zoom Webinar L&F 1.50

The webinar host may disable the Chat feature for attendees.



You may be directed to enter all questions into the Q&A instead.

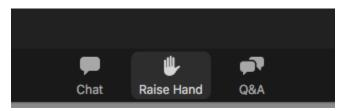
You may have the option to submit questions anonymously. Professional

conduct is always expected.

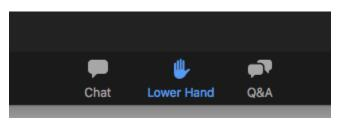
•••	Q&A
	All questions(1) My questions(1)
	estion 01:38 PM bes this all work? se all (1) ^
MC	MSU COM-Academic Programs 01:38 PM Automagically!

Note you can select to view *All questions* or just *My questions* (those you have entered). The host or other participant can elect to answer your question via text, or verbally. You can also upvote (like) a submitted question instead of entering it a second time yourself.

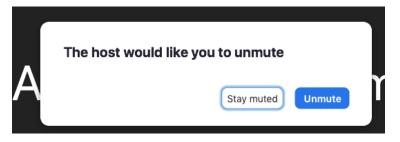
You have the option to Raise (your) Hand.



Once selected, the icon changes to this:



The host or moderator may elect to allow you to speak. If so, you'll see this message:



Select *Unmute* to activate your microphone.

## Other Conditions

Depending on the nature of the event, a Zoom webinar may be recorded, with the recording posted for your review after closed captioning. The Q&A file may also be posted when appropriate.

If you have technical issues using your MSU Zoom account, contact the IT Help Desk at 517-432-6200 (24/7) or send an email to: ithelp@msu.edu